

VLBI with GNU Radio and White Rabbit

Paul Boven (PE1NUT) - JIVE/CAMRAS Chantal van Tour - OPNT/VU Rob Smets - SURFnet Jeroen Koelemeij -OPNT/VU Arpad Szomoru - JIVE

GR Conf 2019-09-18, Huntsville






Antenna Beam Size and Resolution $\theta \approx 70\lambda/D$ ($\lambda = wavelength$, D = diameter, θ in degrees)



Dwingeloo radio telescope $\lambda = 6$ cm (5GHz) D = 25m $\theta = 600$ " (arcsecond)



- Hubble Space Telescope: $\lambda = 600$ nm (visible light) D = 2.4m
- $\theta = 0.06$ " (arcsecond)



For an equivalent radio resolution, we'd need a 250km dish!

Very Long Baseline Interferometry

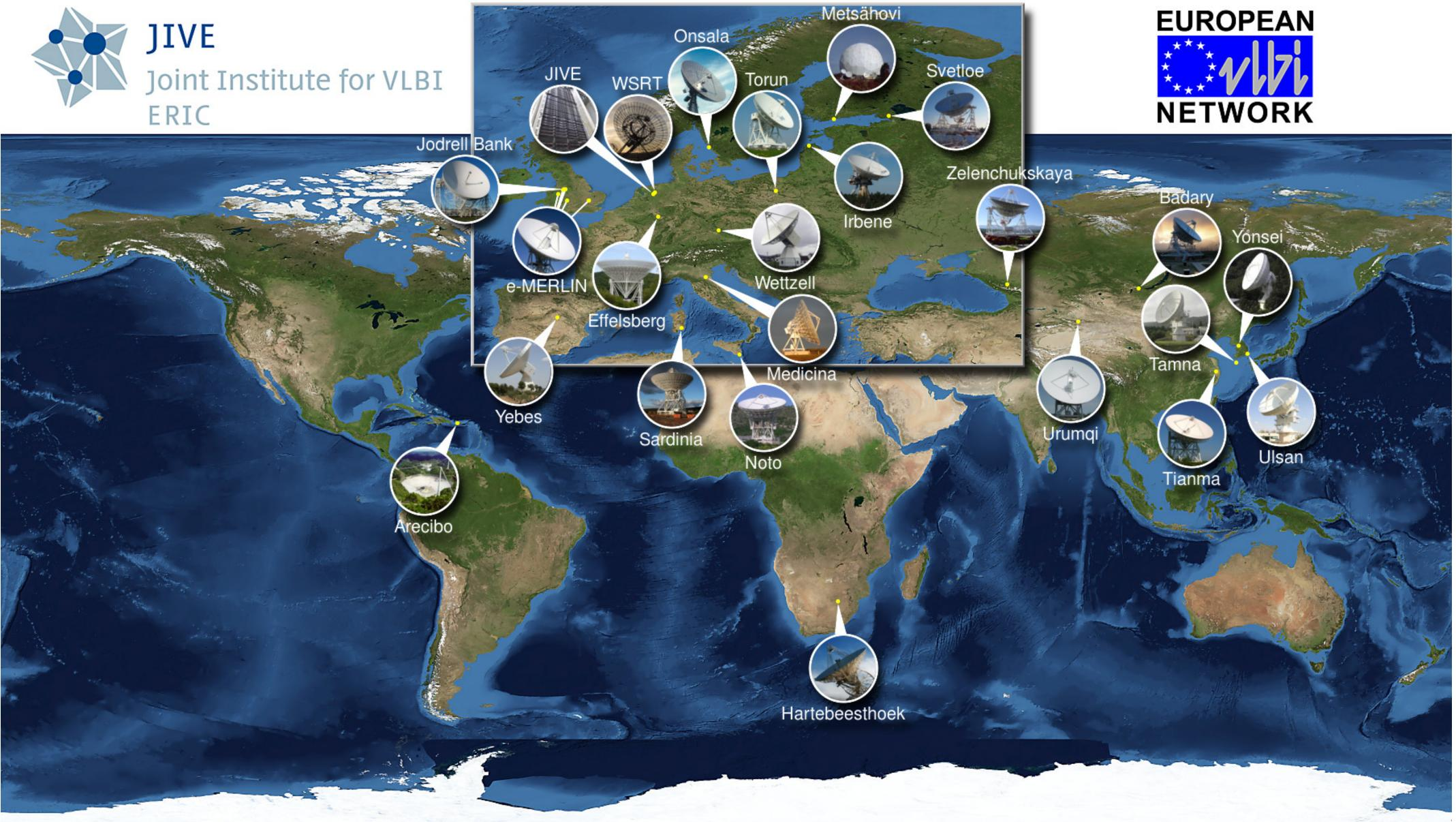



Image by Paul Boven (boven@jive.eu). Satellite image: Blue Marble Next Generation, courtesy of Nasa Visible Earth (visibleearth.nasa.gov).



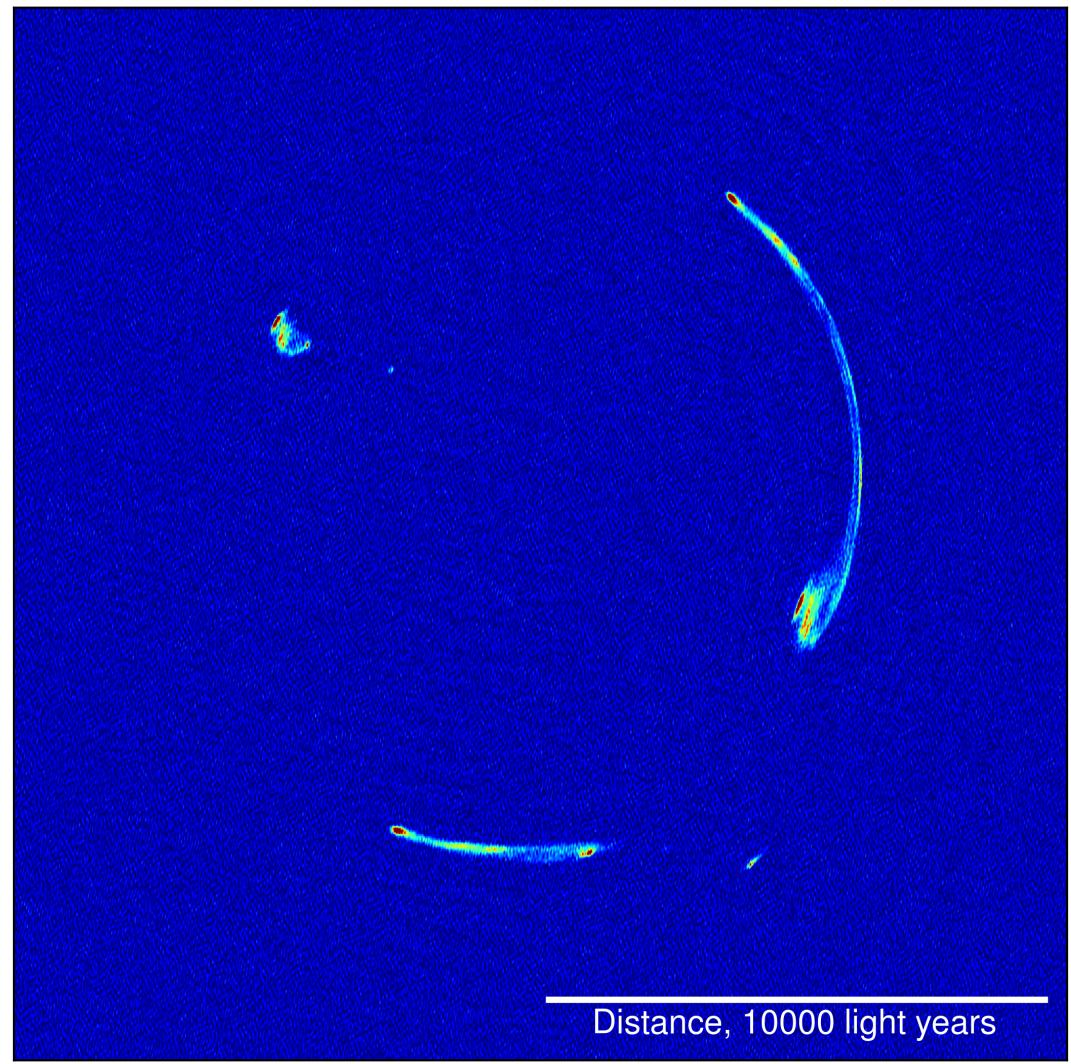






M87 central black hole event horizon EHT Consortium



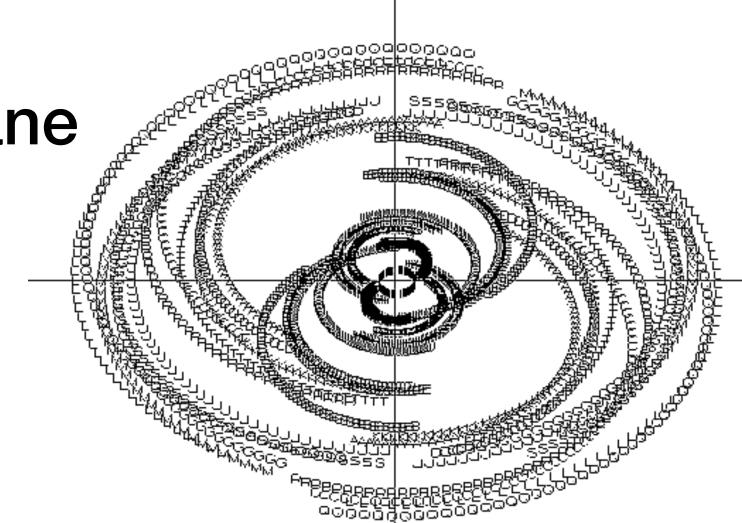


Einstein Ring - C. Spingola e.a.



- Virtual radio telescope, size comparable to longest baseline
 - Resolution on order of milli-arcsecond, or even better
- Each telescope looks at the same source
- Remove doppler shift due to Earth rotation (up to 465 m/s)
- Complex cross correlation on each baseline
 - There are N*(N-1)/2 baselines
- For each baseline, put complex 'visibility' on the UV plane
- After 12 hours, run inverse FFT to create 'dirty' image
- Use algorithms like 'clean' to make the final image

VLBI in a Nutshell







What you need for VLBI

- A Radio Telescope (the bigger, the better)
 - More than one (as many as you can find, short and long distances)
- A very stable frequency reference (usually a hydrogen maser)
 - Stable to a fraction of a phase at observing frequency, up to 1000s
 - Beyond 1000s, ionosphere destroys coherence (use phase referencing)
- High Bandwidth receiver (sensitivity scales with JBW)
- Correlator (supercomputer, calculating the complex x-cor on each baseline)
- Accurate Telescope Location, Earth Rotation Parameters, Tidal Deformation model, Noise Source, Storage Capacity, Network, etc., etc...









The Dwingeloo Radio Telescope



- April 12th 1956: Opening by Queen Juliana
- 25m diameter
- Stainless mesh surface 7.7mm
- Rails: 12m diameter
- 120 ton
- Nowadays it is a national monument
- Operated by the CAMRAS foundation
 - http://www.camras.nl/
- We do maintenance, radio astronomy, ham radio, education/outreach, satellites, SETI, art, and much more







Yesterday's Royal Visit



Image Source: Dagblad van het Noorden



Real-Time 21cm display in GRC

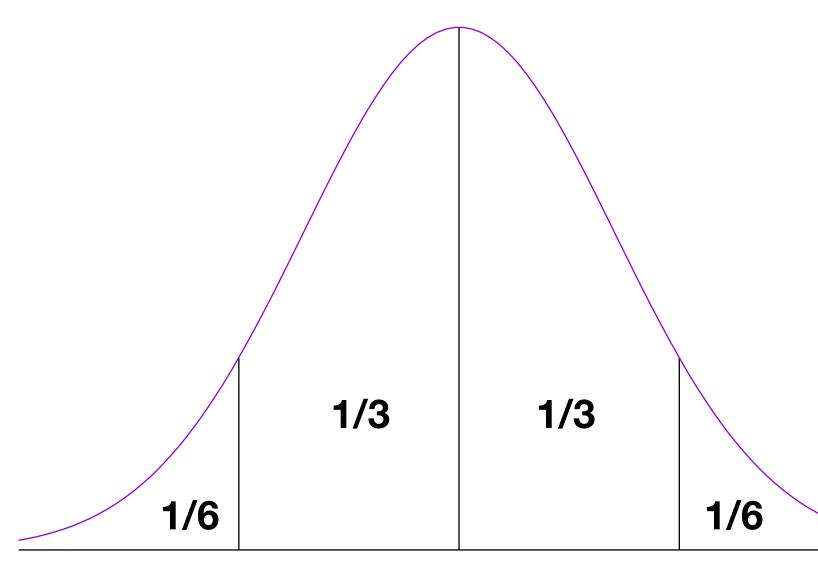




Bandwidth, Sensitivity and Bits

- For wideband sources, VLBI sensitivity scales with \sqrt{BW}
- Limit is often disk storage capacity, or networking bandwidth
- Recording fewer bits per sample allows for more samples
 - Trade-off against increasing quantisation noise
- VLBI recordings are usually done at only 2 bit/sample resolution
 - Requires AGC for optimum 'sampler stats'
 - Separate noise power measurement

O * DWINGEL







Two Bit Quantisation

- There are two¹ styles of rounding:
 - C-style (truncation): <-1 : $1 > \rightarrow 0$
 - Signal Processing: <-0.5 to $0.5] \rightarrow 0$
- When converting float to char (32f_s32f_convert_8i)
 - GR would usually do the second, but occasionally the first
- https://github.com/gnuradio/volk/issues/188
- VOLK optimised was 'correct' 1.5 (performed by SSE) Float Value
- End of block (8192 samples)

would be done in C 1) There are many, many more



0.5

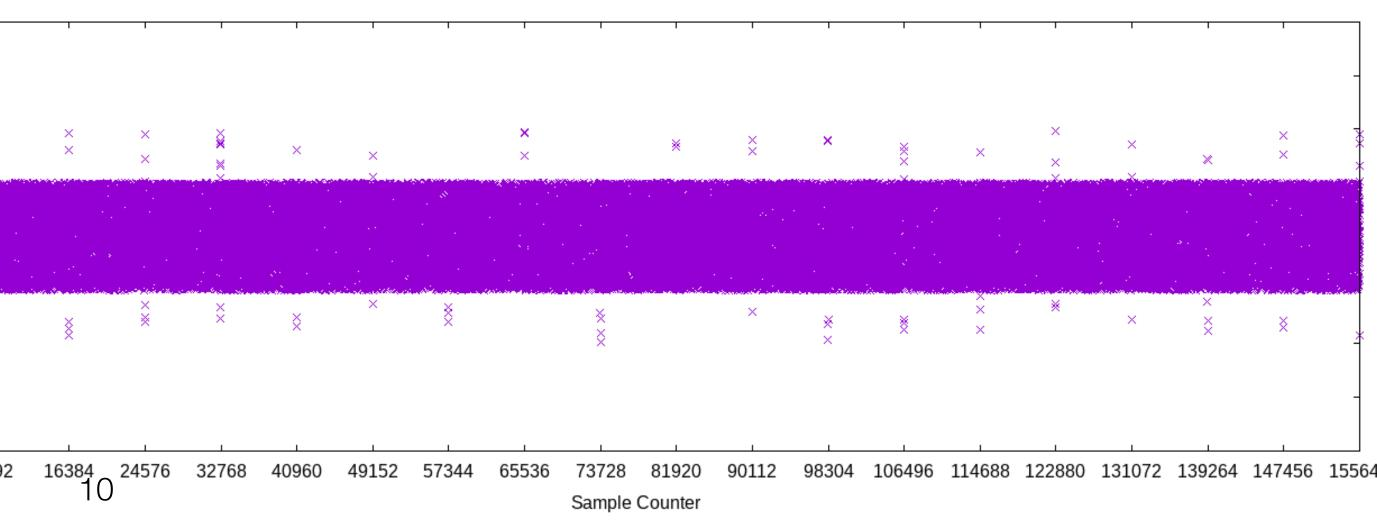
-1

-1.5

-2

0

Float Values that guantize to 0





High Speed Recording

- TwinRX Bandwidth: 2x 80 MHz, sampled at 100MS/s each (complex)
- Recorded as Shorts (16 bit): 3.2 Gb/s (all four chans: 12.8 Gb/s)
- Recording to /dev/shm: no problem (but only for really short recordings)
- Recording to disk immediately leads to lost packets and other issues
- 'specrec' is part of gr-analysis (Lincoln + Graver)
 - Samples go into circular buffers
 - Get flushed to disk quickly
 - Dies as soon as it runs out of buffers
- On a 18 disk mdadm stripe (raid-0), we sometimes managed 50MS/s for hours
 - Lots of room for improvement (FS tuning, use memory, core affinity etc. etc.)





Image: SuperMico



Timed Recording

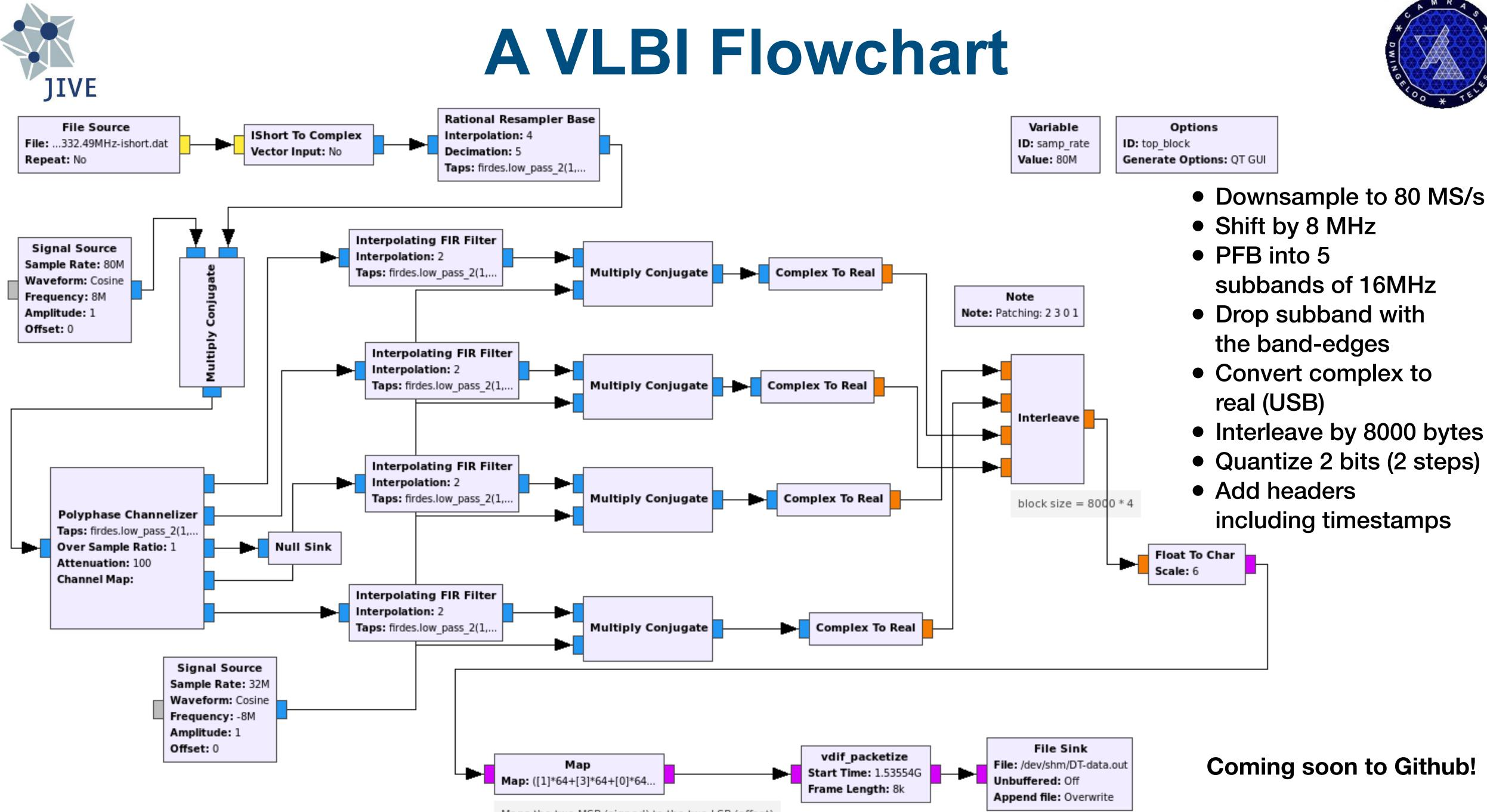
- GNU Radio and UHD generally support 'GPS timing', and 'Unknown PPS'
- We can't use GPS (insufficient stability for VLBI)
- 'Unknown PPS' always starts clock at 0 at the PPS edge
- Procedure to set time from PPS:
 - Wait for a PPS edge
 last_pps_time = self._u.get_time_last_pps()
 while last_pps_time == self._u.get_time_last_pps():
 - Wait half a second more
 - Read out PC (NTP) time
 - Set USRP time at next PPS to time+1
 - Wait another half second, so this PPS has actually happened
- Implemented this in uhd_rx_cfile, and later in 'specrec'



Added to uhd_rx_cfile:

- time.sleep(0.1)
- time.sleep(0.5)
- self._u.set_time_next_pps(uhd.time_spec(int(time.time())+1))
 time.sleep(0.5)



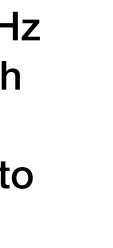


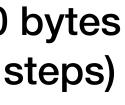
Maps the two MSB (signed) to the two LSB (offset)



Coming soon to Github!





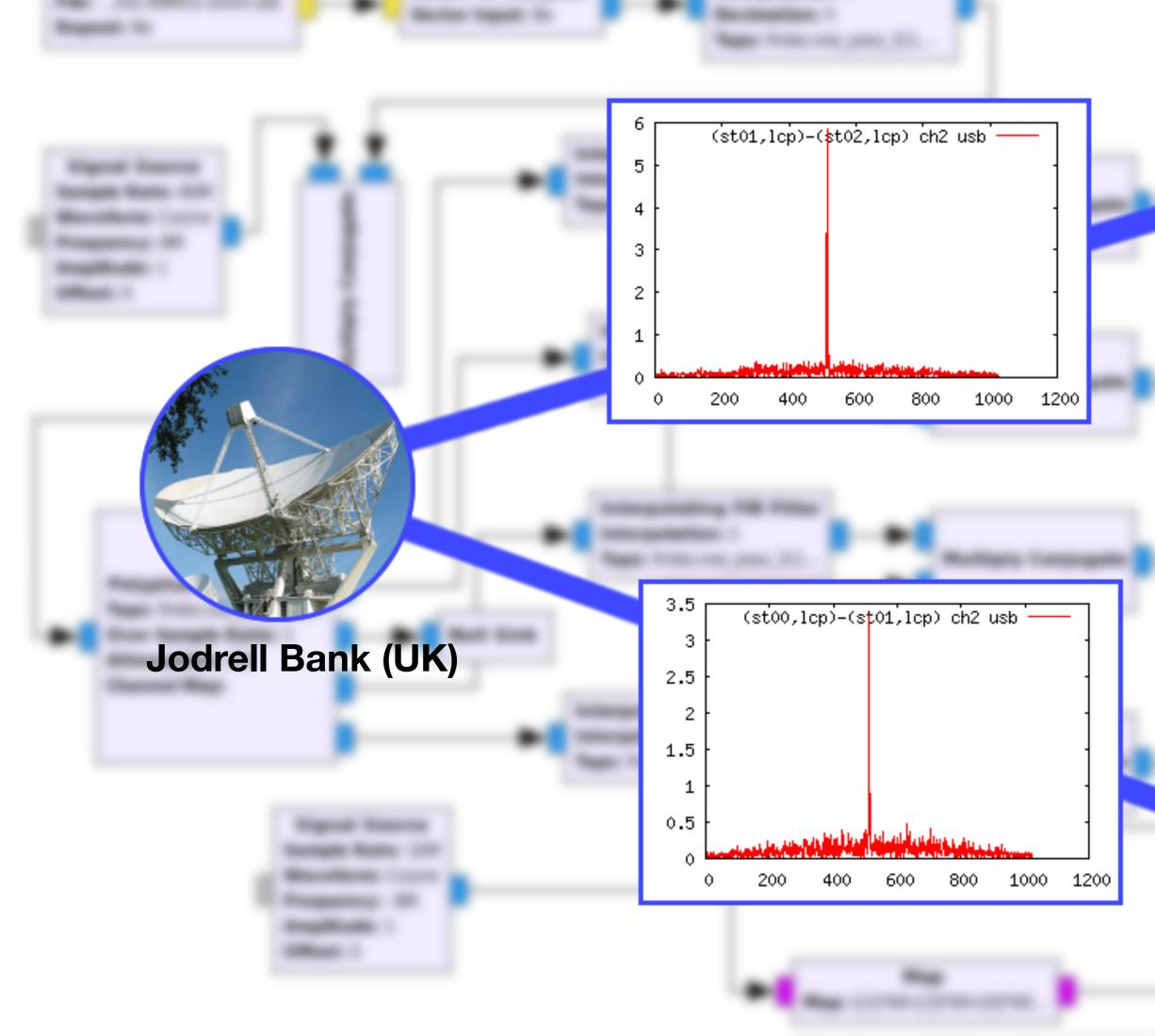




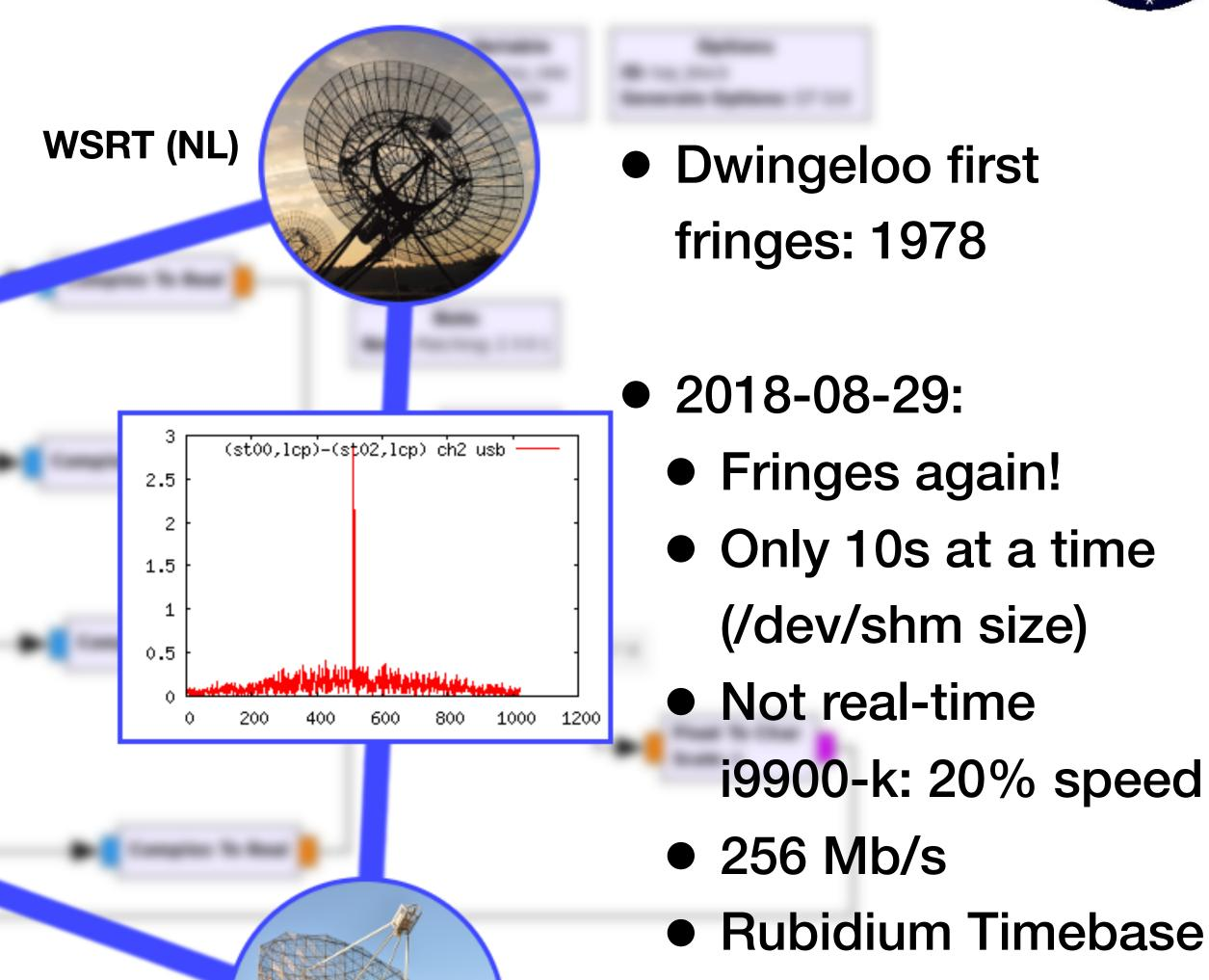




Dwingeloo Fringes (Again)







Dwingeloo (NL)











- EC 'Horizon 2020' research project
- "Bringing together the astronomy, astrophysics and particle astrophysics communities"
 - Address interdisciplinary issues:
 - Multi-Messenger Astrophysics
 - Large Data Sets

 - Citizen Science



ASTERICS is a project supported by the European Commission Framework Programme Horizon 2020 Research and Innovation action under grant agreement n. 653477

ASTERICS / CLEOPATRA



Timing (Cleopatra Workpackage) -> lots of White Rabbit research





- An open protocol/standard for distributing time and frequency, accurate to 1ns over 10km, to 1000s of nodes
- Initial design at CERN for beam control of the LHC, released as open hardware



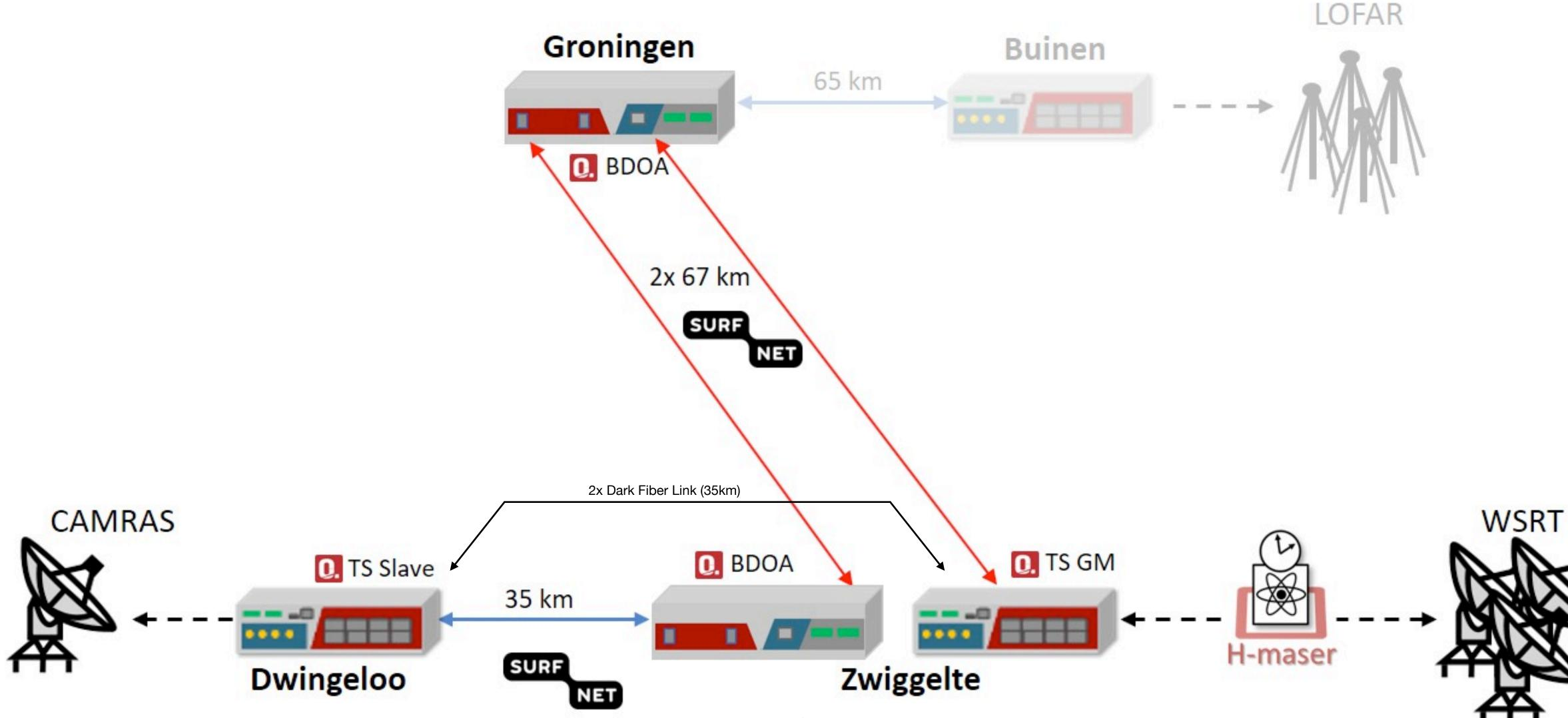
- Uses a single fiber (bi-directional)
- Measures round-trip time (with ps resolution)
- Compensates for changes (due to e.g. temperature)







Long distance, high stability WR over production (DWDM) networks



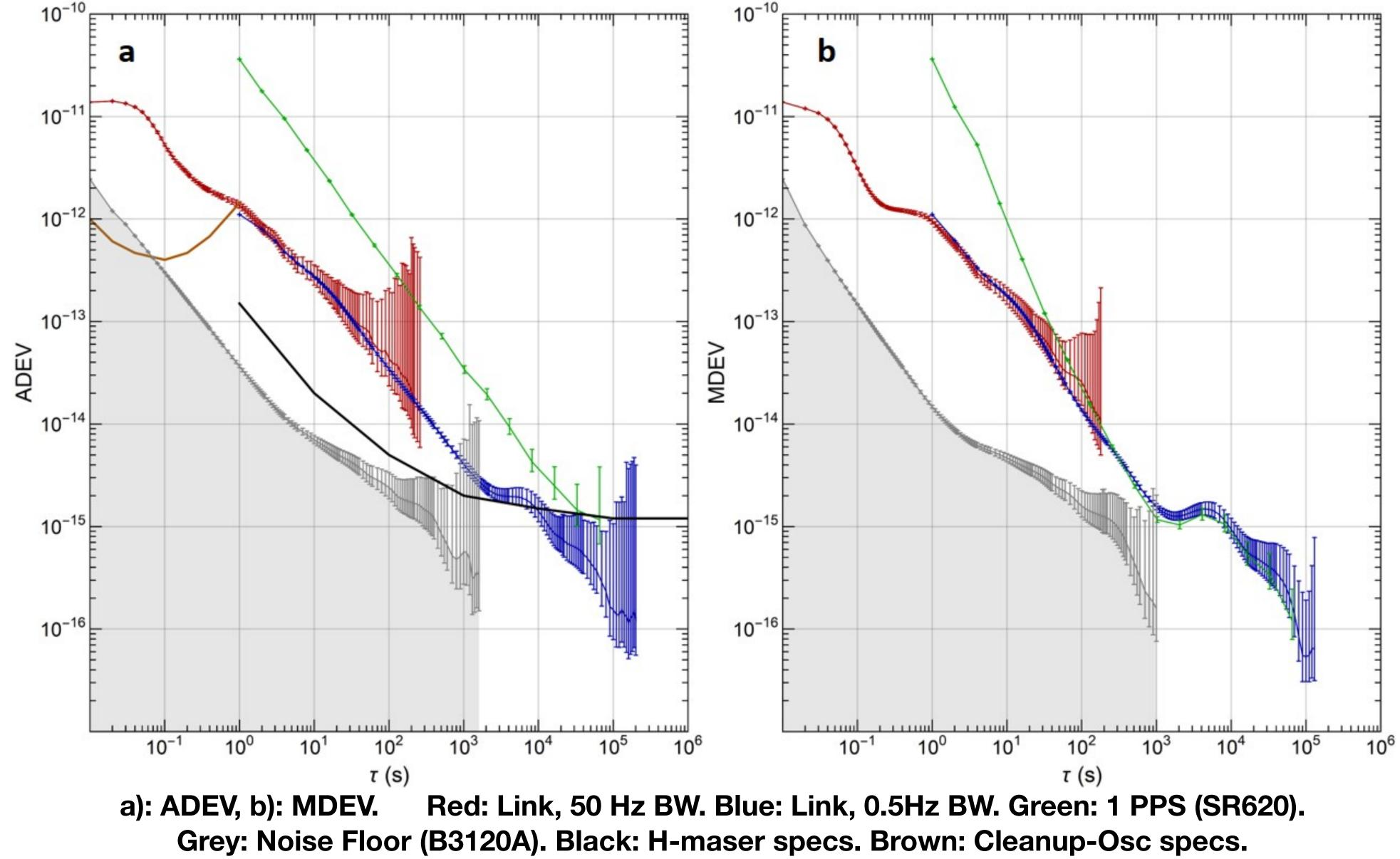








Link Performance (2x 67km)





New Single-mode Fiber





- Leftover fiber, donated by ASTRON
- 510m, 144 strands, G.652.D (single mode) outdoor (unarmored)





e mode)



Digging your own Fiber











Installing your own Fiber












Splicing your own Fiber





- So far, spliced 24 out of 144 fibers
- Room for expansion!







Image by H. Keizer







WR + SDR Setup



• Inside Faraday cage

in telescope

- 35km and 169km WR link
 - Compare Performance
- Ettus X310 + TwinRX
- Borrowed second X300
- WR switches with LJD
 - One with cleanup-


oscillator

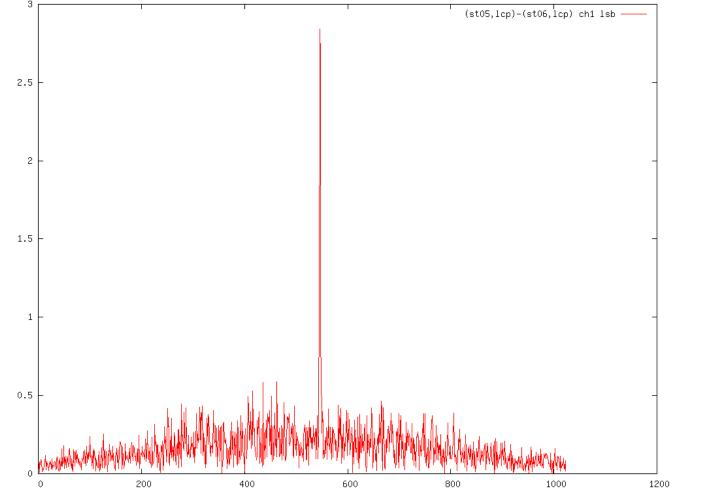






N19L1: VLBI with the Big Dishes





Effelsberg - Dwingeloo Fringe, 2019-03-08

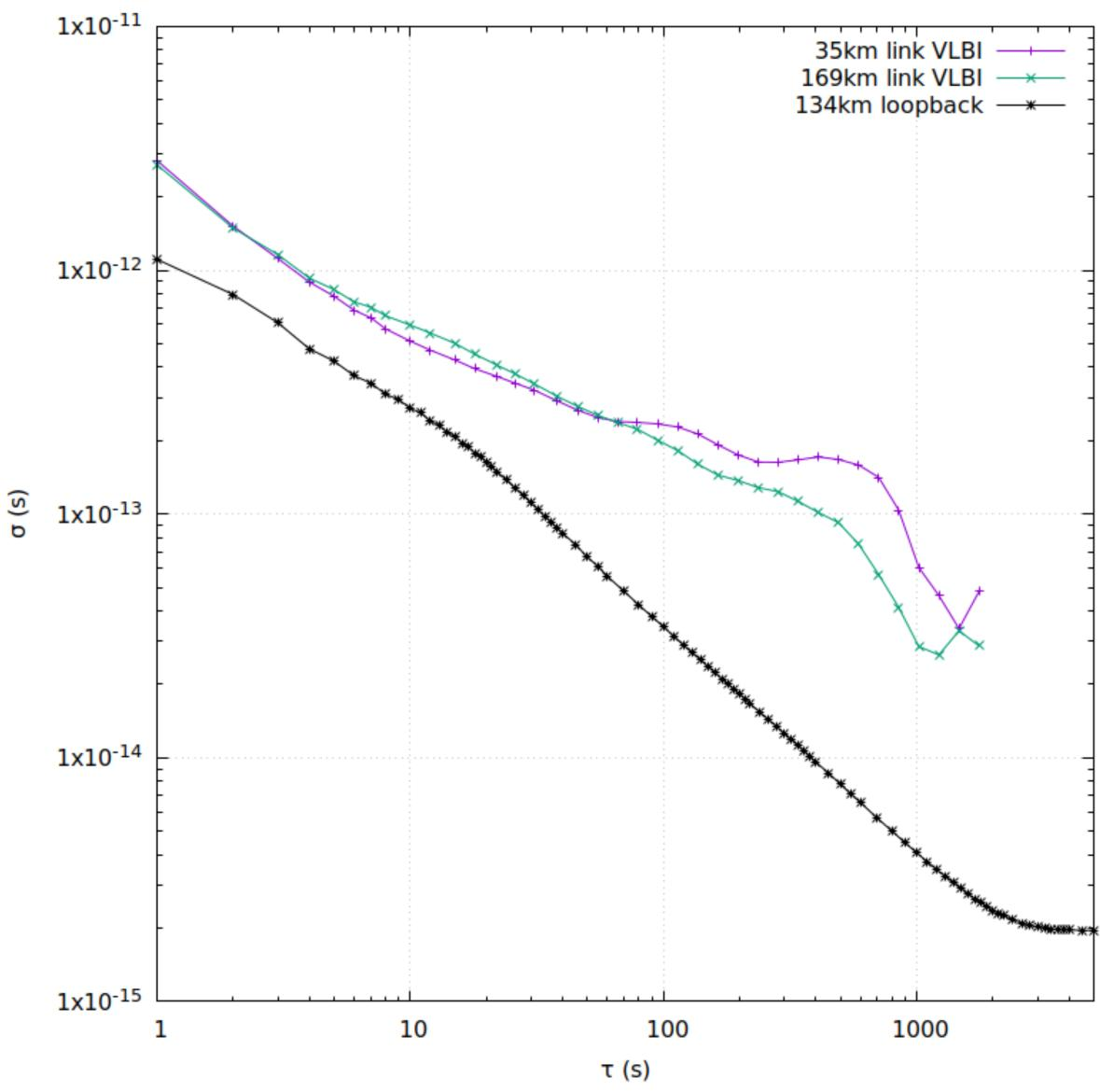


- EVN Network Monitoring Experiment
- 20 dishes from Europe and beyond
- 18cm (1650 MHz)
 - But Dwingeloo only goes to 1500MHz
 - Install new Low Noise Amplifiers
- First Fringes with WR Remote H-maser!
- Tuning error of 0.186 Hz
- Insufficient gain with the new LNAs
 - Some sensitivity loss



VLBI to measure link performance

FT032 22cm 2019-03-18 ADEV



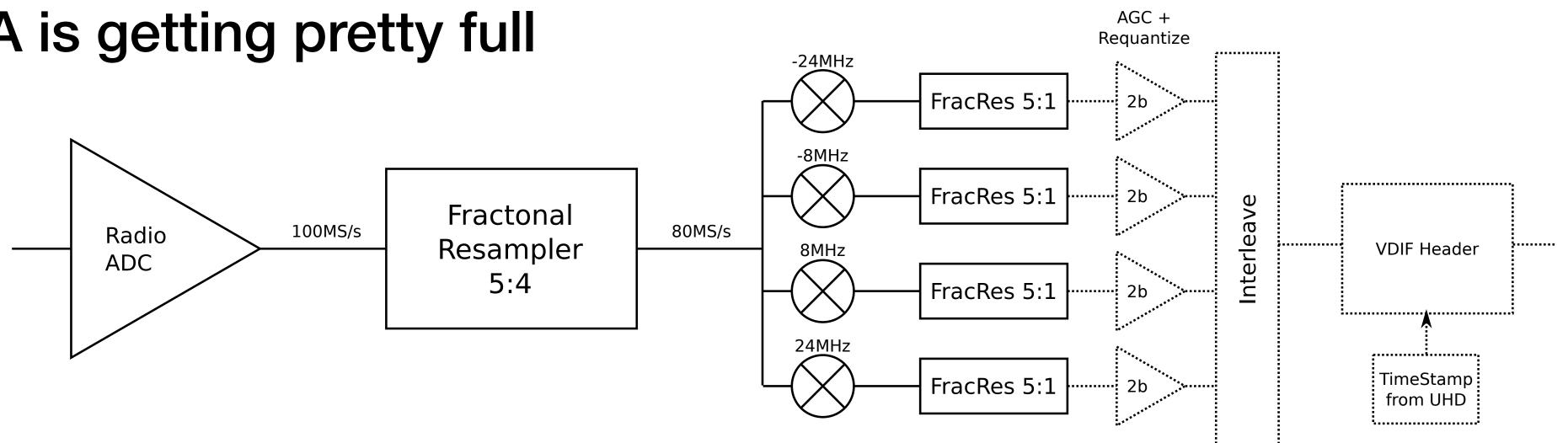


- Strong source (3C84)
- At 1332 MHz, 32 MHz BW
- Observations of 1h30m
- Short baseline (25 km)
- Black line: Link performance
- Green/Purple: VLBI ADEV
- Beyond 100s, adev starts to rise due to ionosphere, and source structure





- For one TwinRX channel, SDR output is 3.2 Gb/s
 - After channelizing to 4x 16 MHz and 2 bit quantization: 256 Mb/s
- Can we offload the processing to the FPGA?
 - X310: Xilinx7-410T (406,720 cells, 1540 multipliers)
- Progress so far (dotted is not yet implemented)
 - FPGA is getting pretty full



RFNoC







- A working VLBI backend using a COTS SDR and GNU Radio processing • Real-time RFNOC design needs more work

- Reference clock transfer using White Rabbit over a production DWDM net • With frequency stability sufficient for VLBI up to ~ 14 GHz

 - Tested distance of up to 169km, no performance difference to 35km link
 - Timing accuracy better than 1 ns

